Riverside

email: info@riverside-furniture.com

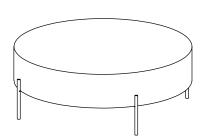
Kara
Occasional
Assembly Instructions

Made in India

Warning:

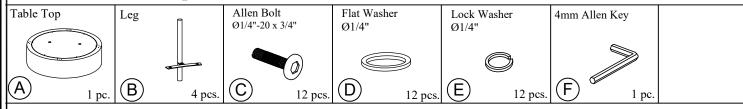
- Be sure to check all packing material carefully for small parts, which may have come loose inside the carton during shipment.
- To prevent possible scratches and damage, this furniture must be assembled on a soft surface such as a blanket or carpet.

Important Use Information: We recommend using coasters, placemats and trivets when placing hot or cold containers on this item. It is also recommended to quickly cleanup any spills to minimize exposure to moisture. Doing so will prolong the life and look of the item for many years.

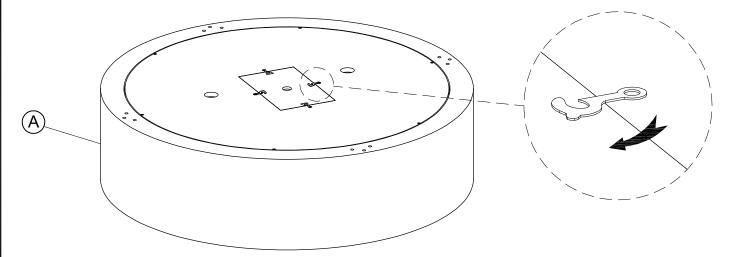


13402 Round Cocktail Table

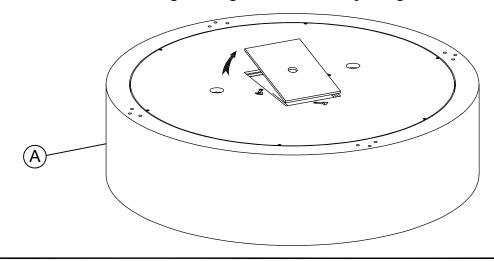
Components and Hardware List



Step 1: Rotate all latch hooks to open cover.



Step 2: Remove the cover to access carton containing the Legs and Hardware package.



Riverside

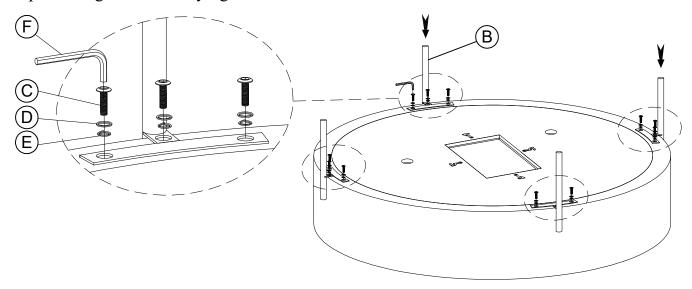
email: info@riverside-furniture.com

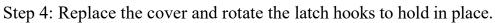
Kara Occasional Assembly Instructions

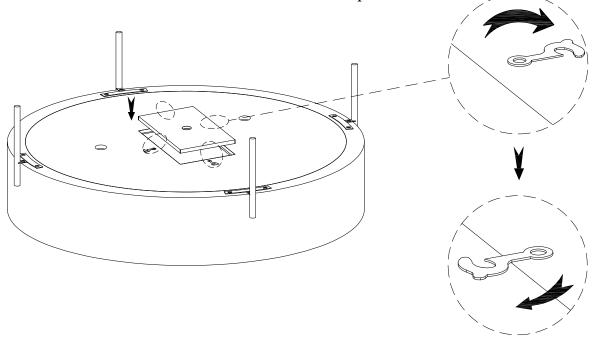
Made in India

13402 Round Cocktail Table

Step 3: Using the Allen key tighten all bolts.







Complete

